Start running auto/orion_hii_pdr

orion_hii_open with two changes

 Extend into PDF

- sphere

Measuring ionization parameter

- This parameter is widely used since easy to measure
- Larger U, higher temperature, ionization

Intrinsic emission line spectrum


Line formation includes

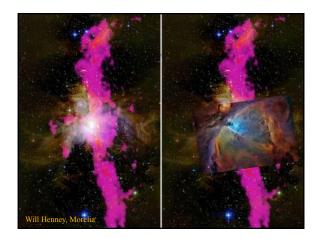
- Continuum photo excitation (fluorescence)
- Collisional excitation / deexcitation
- Line trapping due to line optical depths
- Line destruction due to "background opacity"
- Background opacity includes continuum absorption / scattering such as
 - » Electron scattering» Photoelectric absorption
 - » Photoelectric abso
 » Grains
- The intrinsic spectrum includes all this physics


What about dusty regions?

- The dust extinction across the H⁺ region must be small
 - The H⁺ H⁰ ionization front occurs at optical depth unity at 912A
 - That optical depth is usually dominated by hydrogen photoelectric opacity
 - The dust optical depth at 912A is almost certainly << 1
 - The dust optical depth in the optical is ~10x smaller than that
- Very high ionization parameters are an exception, discussed <u>here</u>









Emitted spectrum

- Accounts for absorption and scattering outside of the line formation region
- This is very geometry dependent and can model an H⁺ layer on the face of a background molecular cloud

 Most H II regions have this geometry
- For most geometries,, we recommend using the intrinsic spectrum and correcting for external reddening after the calculation
- Hazy2 Section 2.10

Main output – Hazy 2

Chapter 1

OUTPUT

1.1 Overview

This section defines the output produced by CLOUDY. Each section begins with a sample of the output described, and then poes on to describe the meaning of the printout in greater detail. The output actually shown is from the Orion H II Region / HDR / molecular cloud test case (orion.hii.pdr.pp, in).

1.2 Header Information

Several lines of output echo the input commands and outline some properties of the initial

All the friend of the second state of the second state and spectra state of the second state of the second

Observed Quantities – Hazy 2

Chapter 2

OBSERVED QUANTITIES

2.1 Overview

This section describes how to convert the quantities actually used or predicted by CLOUDY into commonly observed ones.

2.2 Intensities of various continua

2.2.1 Incident radiation field

The incident radiation field is the light striking the cloud. The main printout printout printout gives the intensity of the incident radiation field with the label "fnci". The total continuum funits erg cm⁻² s⁻¹ or erg cm⁻² s⁻¹ linegrated over all energies is given with this label and a wavelength of 0. The incident radiation field is also evaluated at two wavelengths, 4860 Å and 1215 Å, as λF_A or vF_V . Imits eng s⁻¹ or erg cm⁻² s⁻¹ lines eng s⁻¹ or erg cm⁻² s⁻¹.

What are all those lines in the main output?

THE EMISSION LINES

9.1 Overview

The following sections outline the emission lines predicted by CLOUDY. Before version 90 of the code all lines were listed in the sub-section immediately following this section. The code is being modified to bring all lines into a common line class, as the code moves to C++ and objects. This chapter will remain incomplete until this work is finished.


9.2 The main emission-line printout

The main emission line printout was briefly described in the Chapter OUTPUT. This section goes into more detail

into more detail. **Output organization**. The printed list is sorted into four large groups of columns, with each large column sub-divided into four smaller sub-columns. The first sub-column is either the spectroscopic designation of the ion producing the line or an indication of how the line is formed. The second sub-column is the line wavelength, with a 0 to indicate a continuum. The third sub-column is the log of the power in the line, in the units given in the header (erg s⁻¹ into either

Reading in a predicted spectrum

- Save transmitted continuum
- table read "func_trans_punch.trn"
- Tsuite / auto
 - -func_trans_save.in, func_trans_read.in



Speed ups

Hazy 1, Sec 19.17

Open source

- Contributions welcome!
- Cloudy user group on <u>Yahoo</u>
- Code must be compatible with our license
- Also, use the <u>Yahoo</u> user group to ask any questions, or to report bugs